# Clozapine, Diabetes Mellitus, Hyperlipidemia, and Cardiovascular Risks and Mortality: Results of a 10-Year Naturalistic Study

David C. Henderson, M.D.; Dana D. Nguyen, Ph.D.; Paul M. Copeland, M.D.; Doug L. Hayden, M.A.; Christina P. Borba, M.P.H.; Pearl M. Louie, M.D.; Oliver Freudenreich, M.D.; A. Eden Evins, M.D.; Corrine Cather, Ph.D.; and Donald C. Goff, M.D.

*Objective:* The goal of this 10-year naturalistic study was to examine, in clozapine-treated patients, the change in cardiovascular risk factors following clozapine initiation and the mortality estimates from cardiovascular disease.

pul ost. eai

ing fa of

the on. by res Ily

he

r's

no :es

alt is of ge ay

F)

:d

e.

se d-

15

et d, ld

n

d

e d d

s

*Method:* Data were collected from medical records from January 1992 to December 2003 and included age, gender, race, diagnosis, family history of diabetes, and age at clozapine initiation for clozapine-treated patients with schizophrenia or schizoaffective disorder (DSM-IV criteria). Clozapine dosage and laboratory results were recorded at 12-month intervals.

Results: At the time of clozapine initiation, the mean  $\pm$  SD age of the 96 patients studied was  $36.5 \pm 7.9$  years; 28% (N = 27) were women. The Kaplan-Meier estimate for 10-year mortality from cardiovascular disease was 9%. African American and Hispanic American patients exhibited elevated risk of cardiovascular disease-related mortality (odds ratio [OR] = 7.2, p = .09; OR = 11.3, p = .04, respectively) compared to white patients. Body mass index (BMI) significantly increased the odds ratio of mortality (OR = 1.2, p < .01). The Kaplan-Meier estimate for new-onset diabetes mellitus was approximately 43%, and Hispanic American (OR = 4.3, p = .027) and African American (OR = 11.5, p = .0001) patients showed elevated risks of developing diabetes mellitus compared to white patients. Additionally, BMI (OR = 1.11, p = .0006), total cholesterol level (OR = 1.006, p = .04), and serum triglyceride level (OR = 1.002, p = .04) modestly increased the odds ratio for the development of diabetes mellitus.

*Conclusions:* These results support the hypothesis that clozapine-treated patients appear to be at risk for death from cardiovascular disease secondary to clozapine-associated medical disorders such as obesity, diabetes, hypertension, and hyperlipidemia. (*J Clin Psychiatry 2005;66:1116-1121*)

1.545

Received Dec. 28, 2004; accepted March 2, 2005. From the Schizophrenia Program (Drs. Henderson, Nguyen, Louie, Freudenreich, Evins, Cather, and Goff and Ms. Borba), MGH Weight Center and the Endocrine Unit (Dr. Copeland), Biostatistics Center (Mr. Hayden), Massachusetts General Hospital; and Harvard Medical School (Drs. Henderson, Copeland, Louie, Freudenreich, Evins, Cather, Goff, and Mr. Hayden), Boston, Mass.

Dr. Henderson has received grant/research support from Pfizer, AstraZeneca, and Bristol-Myers Squibb and has received honoraria from Janssen, Bristol-Myers Squibb, Pfizer, and AstraZeneca. Dr. Freudenreich has received grant/research support from Pfizer. Dr. Cather has been on the speakers or advisory board for Eli Lilly. Dr. Goff has received grant/research support from Cortex Pharmaceuticals, Janssen, Cephalon, GlavoSmithKline, and Organon and has received honoraria from Eli Lilly, Janssen, AstraZeneca, Pfizer, and Bristol-Myers Squibb. Drs. Nguyen, Copeland, Louie, and Evins; Mr. Hayden; and Ms. Borba report no financial or other relationship relevant to the subject of this article.

Corresponding author and reprints: David C. Henderson, M.D., Freedom Trail Clinic, 25 Staniford Street, Boston, MA 02114 (e-mail: dchenderson@partners.org).

igh rates of medical morbidity and increased risk of mortality have long been associated with schizophrenia. Clozapine remains the treatment of choice for treatment-resistant schizophrenia and associated disorders because of its greater efficacy and relative lack of extrapyramidal side effects compared to conventional antipsychotic medications.1 Growing concerns with clozapine treatment are related to side effects such as weight gain, hyperglycemia, hyperlipidemia, and hypertension.<sup>23</sup> Fontaine et al.<sup>4</sup> estimated the expected impact of antipsychotic-induced weight gain on mortality rates and incidence of impaired glucose tolerance (IGT) and hypertension using raw data from 5209 respondents from the Framingham Heart Study. Results indicated that the estimated deleterious effects of weight gain were greater for people with higher body mass index (BMI) at baseline, people with greater degrees of weight gain, men, and older persons. Additionally, the effect of weight gain on IGT and hypertension was deleterious regardless of baseline BMI. Psychotropic medications, in general, may produce

Psychotropic medications, in general, may produce significant weight gain.<sup>5</sup> In our 5-year naturalistic study, we found that weight gain with clozapine did not plateau until the fourth year.<sup>3</sup> Umbricht and colleagues<sup>6</sup> reported that almost half of 82 patients gained 20% or more of their

1116

body weight during clozapine treatment for up to 90 months. A 7% or greater increase in weight is considered the standard indicator for extreme weight gain in clinical trials. An increase in body weight of 7% or greater is generally regarded as a high-risk event.

A large number of published case reports have also linked treatment-emergent type 2 diabetes mellitus to the use of atypical agents, with clozapine and olanzapine most frequently cited.<sup>7</sup> Clozapine treatment has been associated with insulin resistance independent of adiposity in schizophrenia patients.<sup>8</sup> When insulin resistance occurs, the body attempts to overcome this resistance by secreting more insulin, resulting in hyperinsulinemia. Abnormalities associated with insulin resistance include glucose intolerance, hypertension, a prothrombic state, and dyslipidemia. These metabolic abnormalities have been associated with metabolic syndrome and cardiovascular disease individually and together have been found to greatly increase cardiovascular mortality.<sup>9</sup>

Several risk factors for coronary disease, including cigarette smoking, obesity, hypertension, elevated serum lipids, and diabetes mellitus, have been identified in the general population. Because these factors are supraadditive, the risk for cardiac disease is increased almost 12-fold in individuals who have all 5 risk factors compared to those who have none.<sup>10</sup> The purpose of the present study was to examine in clozapine-treated subjects the change in risk factors for cardiovascular disease, as well as the rate and estimates of diabetes mellitus and cardiovascular disease-related mortality, after clozapine initiation, over a 10-year period.

#### METHOD

Following institutional review board approval, 96 patients with schizophrenia or schizoaffective disorder (DSM-IV criteria) who had been treated with clozapine for up to 10 years from January 1992 to December 2003 were examined for known diabetes and cardiovascular risk factors.10 Cardiovascular risk was tabulated using the following criteria: race (African American, Hispanic/ Latino American, Asian American) = 1 point; BMI ≥ 27  $kg/m^2 = 1$  point; hypertension (systelic blood pressure  $\geq$  140 mm Hg or diastolic blood pressure  $\geq$  90 mm Hg) = 1 point; diabetes mellitus = 1 point; cigarette smoking = 1 point; history of left ventricular hypertrophy, myocardial infarction, or cerebrovascular accident = 1 point; total cholesterol level  $\geq$  200 mg/dL or serum triglyceride level  $\geq$  150 mg/dL = 1 point; and male gender = 1 point. Cardiovascular risk factors were tabulated at 1-year intervals over a 10-year period.

Autopsy reports and all medical records were reviewed by a research psychiatrist (D.C.H.) to determine the cause of death. When cardiovascular disease was identified, all records were carefully reviewed to determine if any evi-

dence of clozapine-associated myocarditis or cardiomyopathy was present prior to the death such as persistent tachycardia, left ventricular hypertrophy, a prolonged corrected QT interval, eosinophilia, dyspnea on exertion, exercise intolerance, or edema.<sup>11,12</sup>

## Statistical Analysis

This study examined time to development of diabetes mellitus and death from cardiovascular disease associated with clozapine treatment at 12-month intervals over a 10-year period. Baseline and follow-up descriptive statistics were tabulated. Weight, serum cholesterol level, and serum triglyceride level were treated as continuous variables and analyzed by means of longitudinal methods. The Cox proportional hazards regressions were used to test the association between the covariates (age, ethnicity, BMI, total cholesterol level, serum triglyceride level, systolic and diastolic blood pressure, smoking, and diabetes mellitus) and death from cardiovascular disease and the development of diabetes mellitus. Age, race, and gender were analyzed as baseline covariates, and BMI, total cholesterol level, clozapine total daily dose, serum triglyceride level, and weight were analyzed as time-dependent covariates. Each covariate was analyzed separately.

Time was used as a stratum and ties were handled with the discrete option in the SAS PHREG procedure (SAS Institute Inc., Cary, N.C.). This replaces the proportional hazards model with the discrete logistic model so that odds ratios rather than hazard ratios are computed. The Kaplan-Meier estimate of time to development of diabetes mellitus and cardiovascular death were computed. Changes from baseline in weight, BMI, total cholesterol level, and serum triglyceride level were analyzed by using a mixed-effects model. This model has fixed linear term for time and random intercept and linear term for time for each patient. The fixed effects estimate the mean trajectory of the change from baseline, and the random effects allow a separate trajectory for each patient. All p values are 2-tailed, and a p value < .05 was considered evidence for statistical significance.

## HESULTS

Baseline demographic and laboratory measures are presented in Table 1. Sixty-nine subjects (72%) were men and 27 (28%) were women. The mean  $\pm$  SD age at clozapine initiation was  $36.5 \pm 7.9$  years; 6 subjects (6%) were African Americans, 4 (4%) were Hispanic Americans, and 1 (1%) was an Asian American. The mean length of treatment with clozapine was 90  $\pm$  37 months.

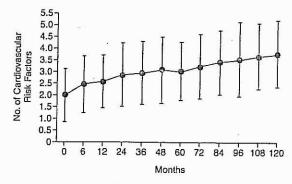
The random slopes model indicated that BMI increased significantly over time; the linear coefficient was 0.033 kg/m<sup>2</sup>/month, (SE = 0.005, t = 6.48, df = 94, p < .0001). Weight also increased significantly over time (linear coefficient of 0.21 lb/month, SE = 0.03, t = 6.29,

Table 1. Demographic Characteristics and Baseline Values for 96 Patients With Schizophrenia Treated With Clozapine Over a 10-Year Period

Variable	N (%)	Mean (SD)
Age. y		36.5 (7.9)
Gender		
Male	69 (72)	
Female	27 (28)	
Race		
White	85 (89)	
African American	6 (6)	
Hispanic American	4 (4)	
Asian American	1(1)	
Diagnosis		
Schizophrenia	66 (69)	
Schizoaffective disorder	30 (31)	
Smoking status		
Smoker	61 (64)	
Nonsmoker	35 (36)	
Baseline measures		
Weight, lb		174.2 (35.5)
Body mass index, kg/m <sup>2</sup>		27.3 (5.2)
Glucose level, mg/dL	· · ·	93 (12)
Blood pressure, mm Hg		
Systolic		114 (13)
Diastolic		76 (9)
Total cholesterol level, mg/dL		196 (47)
Serum triglyceride level, mg/dL		180 (136)
Cardiovascular risk factors		2.0 (1.1)
Diabetes risk factor		1.4 (1.1)

df = 92, p < .0001). The mean increase in weight was approximately 30 lb. Unlike in most previous reports of weight stability after an early weight gain,<sup>13,14</sup> many patients experienced a second prolonged period of weight gain following a leveling off after several months or years. Fifteen of these patients had a significant change in lifestyle such as moving from a residential program (where diet was closely monitored) to an independent apartment. There was a significant increase in serum triglyceride levels (linear coefficient of 0.5 mg/dL/month, SE = 0.238, t = 2.08, df = 89, p = .04) but not total cholesterol levels (linear coefficient of -0.1, SE = 0.567, t = -1.55, df = 90, p = .13).

There was a significant increase in number of cardiovascular risk factors (mixed-effects model, t = 9.3, df = 95, p < .0001) over time. Figure 1 shows the change in cardiovascular risk factors over the 10-year period. Table 2 provides demographic and background information for patients who experienced a cardiovascular-related event. Five confirmed cardiovascular disease-related deaths occurred during the 10-year period. Of these 5 patients who died, 2 were less than 30 years of age, 3 were smokers. and 2 received treatment for diabetes mellitus following clozapine initiation. In addition, 3 patients experienced nonfatal myocardial infarctions and 1 suffered a cerebrovascular accident. Two additional patients experienced cardiovascular disease-related deaths but were excluded from the overall sample since baseline cardiovascular risk assessments, prior to clozapine initiation, were not availFigure 1. Number of Cardiovascular Risk Factors (mean ± SD) During a 10-Year Period in 96 Clozapine-Treated Patients



able. One of these patients was a smoker and developed diabetes mellitus following clozapine initiation. In total, 7 patients experienced a fatal myocardial infarction, 3 experienced a nonfatal myocardial infarction, and 1 experienced a cerebrovascular accident.

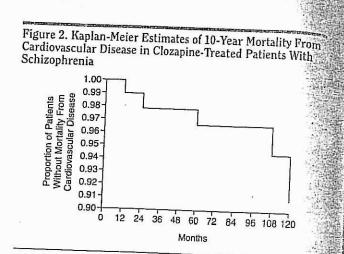
The Kaplan-Meier estimate for 10-year mortality from cardiovascular disease was 9% (Figure 2). The Cox proportional odds model revealed that compared to white patients, African American and Hispanic American patients exhibited an elevated risk of cardiovascular mortality (odds ratio [OR] = 7.2, 95% confidence interval [CI] = 0.7 to 69.9; OR = 11.3, 95% CI = 1.1 to 118.1, respectively; Table 3). Change in BMI significantly increased the odds ratio (OR = 1.2, 95% CI = 1.059 to 1.400). Age (OR = 1.0, 95% CI = 0.868 to 1.124), total cholesterol level (OR = 1.0, 95% CI = 0.97 to 1.01), serum triglyceride level (OR = 1.0, 95% CI = 0.995 to 1.004), systolic (OR = 1.02, 95% CI = 0.96 to 1.09) and diastolic blood pressure (OR = 1.1, 95% CI = 0.99 to 1.20), smoking (OR = 1.4, 95% CI = 0.23 to 8.49), clozapine dose (OR = 1.0, 95% CI = 0.99 to 1.00), and treatment with valproate (OR = 0.99, 95% CI = 0.99 to 1.00) did not significantly increase the odds ratio. Though the difference was not statistically significant, patients who developed diabetes had approximately 3 times the odds of cardiovascular death.

Thirty-three patients (34%) developed diabetes over the 10-year period. However, the Kaplan-Meier estimate for new-onset diabetes mellitus was approximately 43% if each patient had taken the drug for the full 10-year period (Figure 3). Results from the Cox proportional odds model indicated that African American (OR = 11.5, 95% CI = 3.59 to 36.88) and Hispanic Americán (OR = 4.3, 95% CI = 1.19 to 15.55) patients showed elevated risks of developing diabetes mellitus compared to white patients. BMI (OR = 1.11, 95% CI = 1.04 to 1.17), total cholesterol level (OR = 1.006, 95% CI = 1.00 to 1.01), and serum triglyceride level (OR = 1.002, 95% CI = 1.000 to 1.003) significantly increased the odds ratio for the development of diabetes mellitus. However, age

Dout
able 2. Cardiovascular Events Over a 10 Very Darie 1.
nts Over
cular Eve
ardiovas
1able 2. C

			Smoking Other	Status Medications			Yes None No Atanolo1	1	The optimum	Yes None		No None	2	haloperidol	Yes None		3	Yes Lithium	
		Diabetes After	43	uo	No	Yes	Yes					No Vec			Yes			No	
			BMI	(TRJ/ITT)	20.48	28.50	38.70			31.79	20.50	42.60		,	35.40	33.60	00	05.22	
		Cloranina	Dose (ma/d)	575	450	350	175		200		400	425		100	400	0cc	400	DAT	
		Age at Time of	Event, y	49	49	41	25		53	50	49	28		53	44	:	44		
ate			Race	White	White	White African America	инсан Аперсал		White	White	White	Hispanic American		White	White		White		arction.
ne-Treated Patier		Cardiovascular	Event	Nontatal MI	Nonfatal MI	Fatal MI		ŗ	ratal MI	Fatal MI	Fatal MI	TIAT INTO A		Fatal MI	Fatal MI		Inontatal CVA		vil = myocardial inf
l in Clozapi		Gender	Mala	Male	Female	Female		Male	Equal Concerts	Mala	Male			Male	remale	Male		ie. ar arridant N	a accinciii, I
Designment of the star of the star of the start of the starts of the sta	•••	Diagnosis	Chronic schizophrenia	Chronic schizophrenia	Chronic schizo drenia	Chronic schizophrenia		Chronic schizoolitenia	Chronic schizurdurenia	Chronic schizophrenia	Schizoaffective disorder		Schizoaffactive dimen	Chronic schizonhrania		Chronic schizoohrenia	"Not included in the analysis as baseline data ware not motively	Abbreviations: BMI = body mass index, CVA = cerebrovascular and available.	
Durit LVC		Treatment, mo	36	108	84	24		60	120	24	108		09	72		84	in the analysis as h	s: BMI = body mass	
	Patient	No.	r	۰) <del>ر.</del>	৸৸	ŝ	ď	יר	⊃ r	~ 0	c		9ª	10-	1		"Not included	Abbreviations	

Henderson et al.



(OR = 1.02, 95% CI = 0.97 to 1.07), blood pressure (systolic: OR = 1.0, 95% CI = 0.99 to 1.04; diastolic: OR = 1.01, 95% CI = 0.975 to 1.05), clozapine dose (OR = 1.0, 95% CI = 0.99 to 1.00), and treatment with valproate (OR = 1.0, 95% CI = 0.98 to 1.00) did not significantly increase the odds ratio.

Of note, 8 patients developed diabetes mellitus that subsequently resolved following interventions including nutrition and exercise programs (N = 3), lowering of the clozapine dose following the initiation of another antipsychotic agent (N = 3), and discontinuation of clozapine (N = 2). Additionally, 10 subjects were identified as at risk secondary to impaired fasting glucose level (glucose > 110, < 126 mg/dL) or elevated random glucose level (> 160 mg/dL) on several occasions. Interventions were undertaken in these patients to prevent the development of diabetes, including exercise and nutrition programs and the use of appetite-suppressing agents. Overall, 30 patients participated in weight intervention programs or studies that may have reduced their risk for diabetes mellitus. Further, all patients repeatedly received nutrition and exercise counseling between years 5 and 10. Although 64% of patients were smokers at baseline, 10% were able to quit following successful participation in a smoking cessation program. 15-17

## DISCUSSION

Clozapine appears to increase the rates of several medical disorders, including obesity, hyperlipidemia, hypertension, and diabetes mellitus. Long-term clozapine treatment resulted in an increase in number of risk factors for diabetes and cardiovascular disease. As expected, the increase in risk factors for diabetes and cardiovascular disease escalated over time. The cardiovascular deaths are most concerning, as 2 occurred in patients below the age of 30 years. Additionally, nonfatal cardiovascular events also occurred in this patient cohort. Risk factors such as ethnicity and BMI may increase the risks for

f

Ţ

and the second second second

	Cardiovascular Disease-R	elated Death	Diabetes Mellitus			
Variable	Odds Ratio (95% CI)	p Value	Odds Ratio (95% CI)	p Value		
Age	1.0 (0.868 to 1.124)	.85	1.02 (0.97 to 1.07)	.47		
Ethnicity						
African American to White	7.2 (0.7 to 69.9)	.09	11.5 (3.59 to 36.88)	.0001		
Hispanic American to White	11.3 (1.1 to 118.1)	.04	4.3 (1.19 to 15.55)	.027		
Body mass index	1.2 (1.059 to 1.40)	.0058	1.11 (1.04 to 1.17)	.0006		
Total cholesterol level	1.0 (0.97 to 1.01)	.028	1.006 (1.00 to 1.01)	.04		
Serum triglyceride level	1.0 (0.995 to 1.004)	.84	1.002 (1.00 to 1.003)	.04		
Systolic blood pressure	1.02 (0.96 to 1.09)	.55	1.0 (0.99 to 1.04)	.28		
Diastolic blood pressure	1.1 (0.99 to 1.20)	.08	1.01 (0.975 to 1.05)	.57		
Smoking <sup>a</sup>	1.4 (0.23 to 8.49)	.7	NA	NA		
Diabetes mellitus	2.95 (0.42 to 20.83)	.28				

Table 3. The Cox Proportional Odds Model for Cardiovascular Disease-Related Death and for

Figure 3. Kaplan-Meier Estimates for 10-Year Development of Diabetes Mellitus in Clozapine-Treated Schizophrenia

ite

ly

at

1g

1e

le

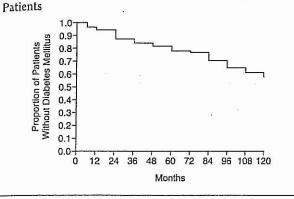
3É

e

21

e

ıt S



death from cardiovascular disease for patients treated with long-term clozapine therapy.<sup>10</sup> Our findings are consistent with year 2000 mortality data from the Massachusetts Department of Mental Health (DMH), which found elevated relative risk (RR) of cardiovascular death in DMH patients compared to the general Massachusetts population across several age groups (ages 25-34 years, RR = 11.5; ages 35-44 years, RR = 4.4; ages 45-54 years, RR = 3.9).18 Additionally, United States vital statistics from the Centers for Disease Control and Prevention estimate that the number of myocardial infarction-related deaths for the 35-to-44-year-old age group was 3176 per 100,000.19 The rates in our clozapine cohort greatly exceed both the United States and Massachusetts cardiovascular disease-related death rates. This finding also suggests that the gains in life expectancy made by clozapine's reduction in suicide rates in schizophrenia patients may be lost secondary to cardiovascular diseaserelated deaths.

Dyslipidemia represents one of the most important risk factors for cardiovascular morbidity and mortality.<sup>20</sup> High total cholesterol and low-density lipoprotein cholesterol levels are strong independent risk factors for coronary heart disease.<sup>21</sup> Hypertriglyceridemia is also an independent risk factor for coronary artery disease and insulin resistance.<sup>22,23</sup> Among lipid parameters in our study, only serum triglyceride level was shown to increase significantly over time.

Weight gain and obesity contribute markedly to the risk for a number of diseases, including diabetes mellitus, coronary artery disease, hypertension, gallbladder disease, osteoarthritis, and colon, breast, and uterine cancers.<sup>24</sup> Abdominal (visceral) adiposity, in particular, increases the risk for diabetes mellitus and cardiovascular disease. The risk for diabetes has been reported to be approximately 2-fold in mildly obese, 5-fold in moderately obese, and 10fold in severely obese persons.<sup>25</sup> Weight gain leading to obesity is a significant problem with clozapine and is often difficult to reverse.<sup>26,27</sup> Finally, some patients experienced a second period of weight gain that occurred when they improved enough to leave structured environments, such as residential settings, to move to independent apartments. While clozapine may lead to an increase in functioning resulting in more independent living, this may also place patients at higher risk for weight gain, obesity, and metabolic deterioration.

Clozapine also appears to increase the rate of hypertension in patients with chronic schizophrenia.<sup>28</sup> Hypertension markedly increases the risk for myocardial infarction, congestive heart disease, stroke, and renal failure. It is increasingly evident that high blood pressure is a relatively late developing component of a cluster of pathologic changes that may include loss of vascular elasticity, obesity, abnormal lipid metabolism, insulin resistance, and renal disease and that these changes reflect complex genetic and environmental factors.

African Americans and Hispanic Americans in this study, as well as in the general population,<sup>29</sup> appear to be at greater risk for developing diabetes mellitus, and in this study, for death from cardiovascular disease following clozapine treatment. Hypervigilance in these populations should be undertaken with screening, assessment and

#### Henderson et al.

monitoring of risk factors, and aggressive interventions. Increased monitoring, such as for weight and blood pressure at every visit, along with an increase in the monitoring of glucose (every 6 months) and lipids (once a year) should be considered.

There are several limitations to this current study. First, it is possible that other unknown factors affected the rates of diabetes and cardiovascular disease-related deaths. While we identified African American and Hispanic American patients as having the greatest risk, it is possible that other risk factors or predispositions, including family history, contributed to the outcomes. Finally, although medical records, autopsy reports, and emergency department records were reviewed, it is possible that undetected cardiomyopathy or myocarditis contributed to the cardiovascular deaths. However, our results support the findings of Fontaine et al.,<sup>4</sup> which suggested that the lives saved via clozapine's reduction in suicide may essentially be offset by the deaths due to weight gain. Additionally, many patients participated in interventions to reduce risk factors for diabetes and cardiovascular disease, and these efforts may have reduced the overall incidence of new-onset diabetes mellitus or cardiovascular death in this patient cohort. It is possible that, without these interventions, many more patients would have developed diabetes mellitus and experienced cardiovascular events.

Long-term treatment with clozapine may significantly increase the risk of death from cardiovascular disease, with an estimate of up to 9% of clozapine-treated patients dying from cardiovascular disease over a 10-year period. Cardiovascular symptoms must be taken seriously in this population. Monitoring and assessing risks for diabetes and cardiovascular disease should be undertaken routinely, and interventions to reverse or prevent such occurrences should be instituted. While reasonable monitoring guidelines have recently been published by the American Diabetes Association,<sup>30</sup> high-risk populations such as African "American and Hispanic American patients must be monitored even more closely.

Drug names: atenolol (Tenormin and others), clozapine (Clozaril, FazaClo, and others), haloperidol (Haldol and others), ipratropium (Atrovent), lith um (Li-hebid, Eskalith, and others), loi usepam (Ativan and others), olanzapine (Zyprexa), risperidone (Risperdal), sertraline (Zoloft).

### REFERENCES

- Kane J, Honigfeld G, Singer J, et al. Clozapine for the treatment-resistant schizophrenic: a double-blind comparison with chlorpromazine. Arch Gen Psychiatry 1983;45:789–796
- Henderson DC. Clinical experience with insulin resistance, diabetic ketoacidosis, and type 2 diabetes mellitus in patients treated with atypical antipsychotic agents. J Clin Psychiatry 2001;62(suppl 27):10–14
- Henderson DC, Cagliero E, Gray C, et al. Clozapine, diabetes mellitus, weight gain, and lipid abnormalities: a five-year naturalistic study. Am J Psychiatry 2000;157:975–981
- Fontaine KR, Heo M, Harrigan EP, et al. Estimating the consequences of anti-psychotic induced weight gain on health and mortality rate. Psychiatry Res 2001;101:277-288

- Allison DB, Mentore JL, Heo M, et al. Antipsychotic-induced weight gain: a comprehensive research synthesis. Am J Psychiatry 1999;156. 1686–1696
- Umbricht DSG, Pollack S, Kane JM. Clozapine and weight gain. J Clin Psychiatry 1994;59(9 suppl B):157–160
- Jin H, Meyer JM, Jeste DV. Phenomenology of and risk factors for newonset diabetes mellitus and diabetic ketoacidosis associated with atypical antipsychotics: an analysis of 45 published cases. Ann Clin Psychiatry 2002;14:59-64
- Newcomer JW, Haupt DW, Fucetola R, et al. Abnormalities in glucose regulation during antipsychotic treatment of schizophrenia. Arch Gen Psychiatry 2002;59:337–345
- Isomaa B, Henricsson M, Almgren P, et al. The metabolic syndrome influences the risk of chronic complications in patients with type II diabetes. Diabetologia 2001;44:1148–1154
- Wilson PW, Culleton BF. Epidemiology of cardiovascular disease in the United States. Am J Kidney Dis 1998;32(5 suppl 3):S56–S65
- Tanner MA, Culling W. Clozapine associated dilated cardiomyopathy. Postgrad Med J 2003;79:412–413
- La Grenade L, Graham D, Trontell A. Myocarditis and cardiomyopathy associated with clozapine use in the United States [letter]. N Engl J Med 2001;345:224–225
- Briffa D, Meehan T. Weight changes during clozapine treatment. Aust N Z J Psychiatry 1998;32:718-721
- Spivak B, Musin E, Mester R, et al. The effect of long-term antipsychotic treatment on the body weight of patients suffering from chronic schizophrenia: clozapine versus classical antipsychotic agents. Int Clin Psychopharmacol 1999;14:229-232
- Evins AE, Cather C, Rigotti NA, et al. Two-year follow-up of a smoking cessation trial in patients with schizophrenia: increased rates of smoking cessation and reduction. J Clin Psychiatry 2004;65:307–311
- Evins AE, Mays VK, Rigotti NA, et al. A pilot trial of bupropion added to cognitive behavioral therapy for smoking cessation in schizophrenia. Nicotine Tob Res 2001;3:397–403
- Evins AE, Tisdale T. Bupropion and smoking cessation [letter]. Am J Psychiatry 1999;156:798-799
- The Commonwealth of Massachusetts Executive Office of Health and Human Services. Mortality Report. Boston, Mass: Department of Mental Health; 2000
- Arias E, Anderson RN, Kung HC, et al. Deaths: final data for 2001. In: National Vital Statistics Reports. Hyattsville, Md: National Center for Health Statistics; 2003:1–115
- Kannel WB, Castelli WP, Gordon T, et al. Serum cholesterol, lipoproteins, and the risk of coronary heart disease: The Framingham Study. Ann Intern Med 1971;74:1-12
- Stamler J, Wentworth D, Neaton JD. Is relationship between serum cholesterol and risk of premature death from coronary heart disease continuous and graded? findings in 356,222 primary screenees of the Multiple Risk Factor Intervention Trial (MRFIT). JAMA 1986;256:2823-2828
- Garg A. Insulin resistance in the pathogenesis of dyslipidemia. Diabetes Care 1996;19:387–389
- 23. Karhapaa P, Malkki M, Laakso M. Isolated low HDL cholesterol:
- an insulin-resistant state. Diabetes 1994;43:411-417 24. Pi-Sunyer FX. The medical risks of obesity. Obes, Surg 2002;12 (upped block, 110)
- (suppl 1):6S-11S 25. Pi-Sunyer FX, Medical hazards of obesity. Ann Intern Med 1993:
- 119(7 pt 2):655-660
  26. Wirshing DA, Wirshing WC, Kysar L, et al. Novel antipsychotics:
- comparison of weight gain liabilities. J Clin Psychiatry 1999;60:358-363
  27. Baptista T, Kin NM, Beaulieu S, et al. Obesity and related metabolic abnormalities during antipsychotic drug administration: mechanisms, management and research perspectives. Pharmacopsychiatry 2002;35: 205-219
- Henderson DC, Daley TB, Kunkel L, et al. Clozapine and hypertension: a chart review of 82 patients. J Clin Psychiatry 2004;65:686–689
- Centers for Disease Control and Prevention. National diabetes fact sheet: general information and national estimates on diabetes in the United States, 2002. Atlanta, Ga: US Dept Health Human Services, Centers for Disease Control and Prevention; 2003
- American Diabetes Association, American Psychiatric Association, American Association of Clinical Endocrinologists, et al. Consensus development conference on antipsychotic drugs and obesity and diabetes. Diabetes Care 2004;27:596-601